

**US PRESIDENTIAL ELECTIONS & DEMOCRATIC PRIMARIES: FLORIDA** 

Mar 14 – Mar 16 2020



#### **EMBARGOED FOR RELEASE UNTIL:**

Monday, March 16 at 5pm EST

## Methodology & Sample Profile

This study was conducted by AtlasIntel, an independent research & data intelligence firm.

1100 random interviews of Florida registered voters were conducted online between March 14 and March 16 2020. The sample was post-stratified with propensity scores to match the profile of registered voters on the following variables: gender, region, age group, education, family income, race, and vote in the 2016 Presidential Elections. The margin of error for registered voters is +/-3% at the 95% confidence level. The margin of error for likely Democratic Primary voters is +/-4% at the 95% confidence level. 532 voters declared that they would be voting in the Florida Democratic Primary.


State-level results are representative of registered voters. Democratic Primary results are provided for likely voters. Some percentages do not add up to 100% due to rounding.

12 questions are not reported in this public report.

More information about AtlasIntel can be obtained by visiting www.atlasintel.org.

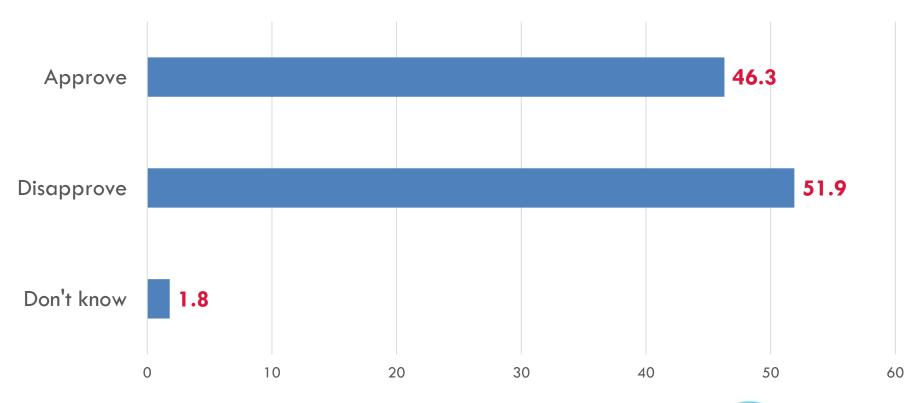
	Gender	
Female		51.2%
Male		48.8%
	Age Group	1562
	Age droup	
18 – 29		14.4%
30 – 44		19.0%
45 – 64		41.0%
65+		25.6%
	Sand to Sugar	armyle / Holes . The
	Race	)
White		68.6%
Hispanic		14.6%
Asian		2.2%
Black		10.3%
Other		4.3%
	# comme	

	Vote in 2016 Presidential Elections		
É	Hillary Clinton	45.0%	
į	Donald Trump	46.1%	
	Other; doesn't remember; didn't vote	8.9%	
		SA SCHOOL	
k	Household income		
	Below 50k	30.3%	
9	50k – 100k	37.9%	
	Above 100k	31.8%	
	· (人) / (人)		



### Do you approve or disapprove of the job Donald Trump is doing as president?

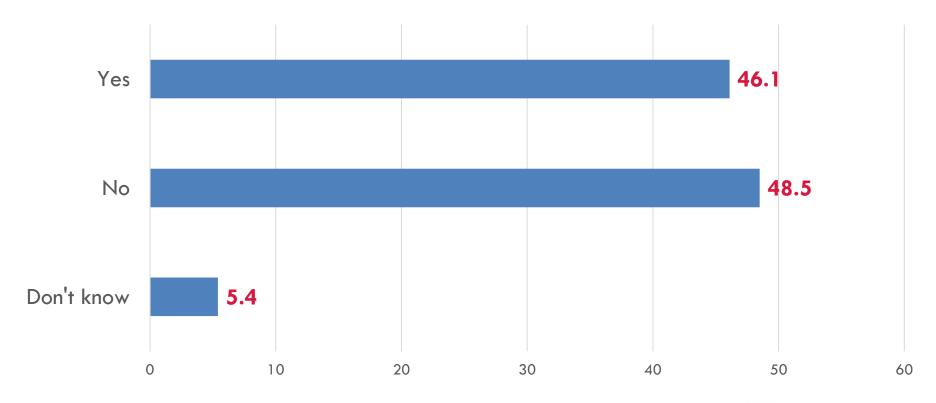
	Mar-20
Approve	46.3
Disapprove	51.9
Don't know	1.8






## Do you think President Trump should be impeached and removed from office?

	Mar-20
Yes	46.1
No	48.5
Don't know	5.4







#### Which of these following Democratic Primary candidates will you vote for?

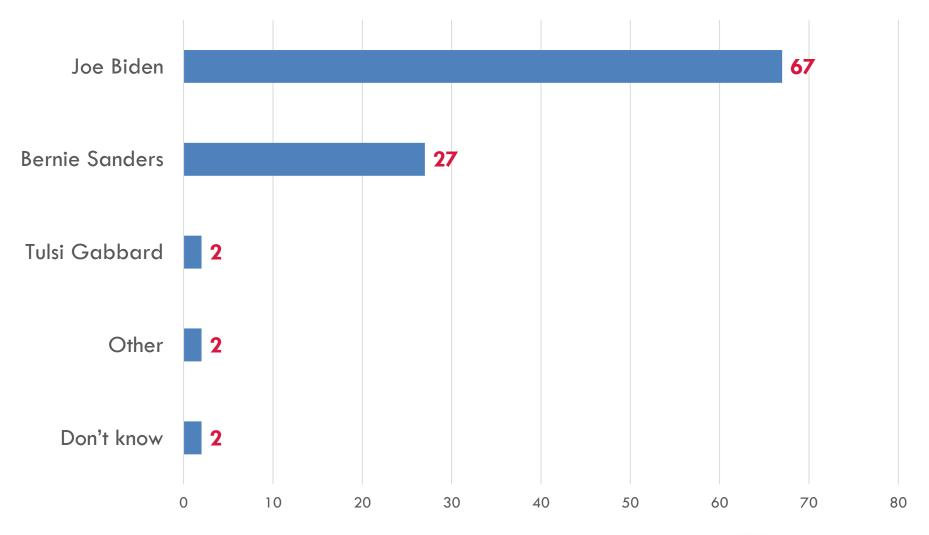
Asked solely of respondents declaring that they intend to vote in the Florida Democratic Primary

	Mar-20
Joe Biden	67
Bernie Sanders	27
Tulsi Gabbard	2
Other	2
Don't know	2




#### Which of these following Democratic Primary candidates will you vote for?

Asked solely of respondents declaring that they intend to vote in the Florida Democratic Primary

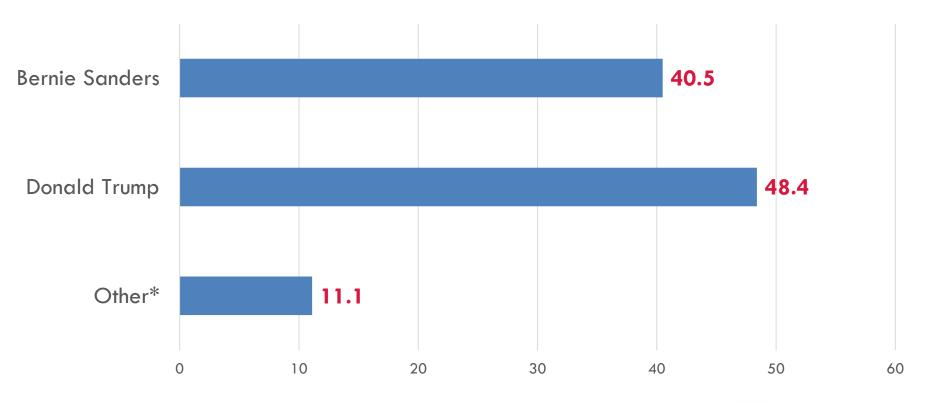






# If the Democratic candidate was Bernie Sanders, whom would you vote for in the US presidential elections?

	Mar-20
Bernie Sanders	40.5
Donald Trump	48.4
Other*	11.1





If the Democratic candidate was Joe Biden, whom would you vote for in the US presidential elections?

	Mar-20
Joe Biden	45.4
Donald Trump	44.9
Other*	9.7

